

Cellular Router - LTE

Spectre[™] RTLTE-300-x Series



PRODUCT FEATURES

- LTE 4G cellular networking
- Up to 50 Mbps upload and 100 Mbps download speeds
- Industrial design wide operating temperature (RTLTE-3xx-W: -15 to +65°C; RTLTE-3xx: -30 to +60°C)
- GPS support (excludes WiFi models)
- Class 1/Division 2 Certified
- Wi-Fi 802.11 b/g/n access point

Built for plug&play simplicity with extensive remote management, deployment and customization options, the Spectre 4G cellular industrial router wirelessly connects Ethernet equipment and other devices to the Internet or intranet. It creates secure connections in locations where cable connections are impractical. Standard configuration includes a 10/100 Ethernet port, USB host port, binary input/output port and SIM card holder. It also has 2 auxiliary ports for connecting to other types of networks such as additional Ethernet switch ports, RS-232, RS-485/422 interfaces and additional digital/analog I/O. The function of each port is dependent on the specific router model. An additional option is integrated 802.11b/g/n Wi-Fi technology, allowing the router to serve as a Wi-Fi access Point (AP) or "Hotspot". Non-WiFi models support GPS.

The router supports VPN tunnel creation using IPsec, OpenVPN and L2TP to ensure safe communication. The web interface provides detailed statistics about router activities, signal strength, etc. The router supports DHCP, NAT, NAT-T, DynDNS, NTP, VRRP, control by SMS, and many other functions. The router provides diagnostic functions which include automatically monitoring the PPP connection, automatic restart in case of connection losses, and a hardware watchdog that monitors the router status. The router can automatically upgrade its configuration and firmware from your central server. This allows for mass reconfiguration of numerous routers at the same time. Additional management software, like R-SeeNet, for router monitoring are also supported.

Uniquely designed on an open source LINUX architecture, Spectre products are customizable through installation of software plug-in modules. Users can create their own with common LINUX commands and scripts, or add from B+B's existing library, including Modbus gateway, dynamic routing protocols and secure VPNs.

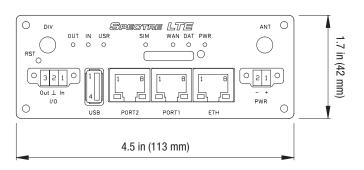
SERIES	LTE	EVDO/CDMA	UMTS/GSM
RTLTE-3xx-AT series	~		✓
RTLTE-3xx-W-AT series	~		~
RTLTE-3xx-VZ series	~	✓	
RTLTE-3xx-W-VZ series	~	~	

ORDERING INFORMATION

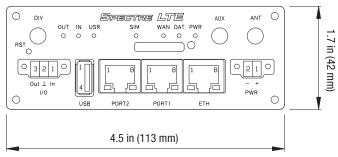
MODEL NUMBER	10/100	RS-232	RS-422/	12 BIT	802.11B/G/N	GPS
MUDEL NUMBER	10/100	KS-232	RS-485	1/0	WIFI	urs
RTLTE-300 (-AT,-VZ)	1					~
RTLTE-302 (-AT,-VZ)	1	1				~
RTLTE-304 (-AT,-VZ)	1		1			~
RTLTE-322 (-AT,-VZ)	1	2				~
RTLTE-324 (-AT,-VZ)	1	1	1			~
RTLTE-330 (-AT,-VZ)	1			1		~
RTLTE-310 (-AT,-VZ)	2					~
RTLTE-311 (-AT,-VZ)	3					~
RTLTE-312 (-AT,-VZ)	2	1				~
RTLTE-314 (-AT,-VZ)	2		1			~
RTLTE-300-W (-AT,-VZ)	1				1	
RTLTE-310-W (-AT,-VZ)	2				1	
RTLTE-320-W (-AT,-VZ)	1	1			1	
RTLTE-330-W (-AT,-VZ)	1			1	1	
RTLTE-340-W (-AT,-VZ)	1		1		1	

USA, Canada: check with your local distributor for product availability and options. Certified for major North American carriers. Contact B+B SmartWorx for latest approvals.

MECHANICAL DIAGRAM



MECHANICAL DIAGRAM - WI-FI MODELS



Cellular **Router** - LTE

Spectre™ RTLTE-300-x Series



SPECIFICATIONS				
INTERFACES				
Standard				
Ethernet	10/100 Mbps			
USB	USB Type A host			
Binary I/O	1 input / 1 output			
SIM	SIM card			
Expansion Port Options				
	Ethernet 10/100 Mbps RS-232 RS-422/485			
	I/O CNT: 4 Binary inputs (2 inputs may be configured as counters) 2 Analog inputs (4-20 mA) 1 Binary output			
ANTENNA:	CELLULAR & WI-FI			
SMA - 50 Ohms				

LTE: 2 dBi, ultra-wide band, right angle dipole (2 included)

WiFi: 1.8 dBi right angle dipole (1 included)

FREQUENCY BANDS

LTE: 700 MHz, AWS

WCDMA: 800, 850, 1900, 2100 MHz GSM: 850, 900, 1800, 1900 MHz CDMA: 850, 1900 MHZ

POWER

Source 10 - 30 VDC

2.3 W receive mode

Up to 3.5 W (GPRS transmission) Consumption Up to 5.5 W (UMTS/HSDPA/CDMA/LTE transmission)

MECHANICAL

Dimensions 1.7 x 3.1 x 4.5 in (42 x 80 x 113 mm), 35mm DIN rail

Enclosure Metal Weight 150 g

ENVIRONMENTAL

Operating Temperature

RTLTE-3xx-W -15 to +65°C RTLTE-3xx -30 to +60°C Storage Temperature -40 to +85°C

INCLUDED WITH PRODUCT

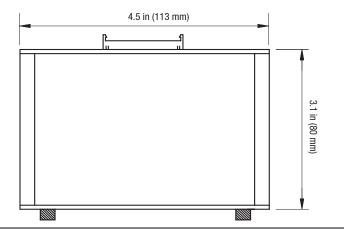
2 LTE right angle dipole antenna

1 WiFi right angle dipole antenna

1 Ethernet cable

1 AC power adaptor

DIN rail clip



FEATURES					
WiFi Specifications	802.11 b/g/n -	802.11 b/g/n - 2.4 GHz			
RX Sensitivity	11b 11g (HT20) 11n (HT20) 11n	11 Mbps 54 Mbps MSC7 MSC7	-85 dBm -70 dBm -66 dBm -62 dBm		
TX Output Power	11b 11g 802.11n 802.11n	11 Mbps 54 Mbps (HT20) (HT20)	19 dBm 16 dBm 15 dBm 15 dBm		
Security Protocols	WAP-PSK, WAP2-PSK				
Authentication	64/128 WEP, TO	64/128 WEP, TCIP, AES			
NETHODICINO					

NETWORKING

DHCP - automatic IP addressing in LAN network

NAT – IP address and ports translation between inside/outside network

Firewall - filtering of addresses, ports, protocols

VRRP - virtual backup router function

DynDNS client - access to the router with a dynamic IP address

VLAN 802.11Q - virtual LAN

QoS - quality of service

Dial-in - Communicate via CSD call

PPPoE Bridge - PPP frames encapsulation inside ETH frames

VPN TUNNELING

IPsec, OpenVPN, L2TP - secure encrypted tunnels GRE tunnel - simple tunnel without security measures

CONFIGURATION AND DIAGNOSTICS

HTTP server - configuration via web server

Telnet - configuration and access to the file system

SNMP - router diagnostics, communication with I/O and M-Bus

Cellular state signalization by LED

On-line info on cellular signal status (level, cell, neighbors) SMS info – power on, cellular connection or disconnection SMS control – on/off cellular connection, switch SIM, I/O, etc.

Transferred data counting, one more APN as backup

Remote router group configuration change, switching among configuration profiles

SSH – encrypted configuration and access to the file system

ADDITIONAL FUNCTIONS

Linux based: program your own applications

NTP client, NTP Server - time synchronization

SMS communication - AT commands on RS232, Ethernet and I/O

M-RAM memory inside - router statistic saved into memory

	APPROVALS / CERTIFICATIONS				
		FCC Part 15			
		UL Class 1/Division 2 for hazardous locations			
	Carrier Certifications	Verizon, AT&T, T-Mobile			
	CE	EN 301 511, v9.0.2 EN 301 908-1&2, v3.2.1 ETSI EN 301 489-1 V1.8.1 EN 60950-1:2006 + A11:2009 + A1:2010 + A12:2011 + A0:2011 + A2:2013			
	Emission	EN 55022/A			
	Immunity	ETS 300 342 immunity			
	Safety	EN 60950			
	Isolation	EN 60747 isolation			

ACCESSORIES - OPTIONAL

MDR-20-24 24VDC, 20W, 1A Power Supply C5UMB3FBG

Category 5E Cable, UTP, 1 m (3 ft), Beige C5UMB10FBL Category 5E Cable, UTP, 3 m (10 ft), Blue

RTLTE-ANT001 Replacement Antenna - Penta-Band, Right-Angle SMA RTLTE-ANT002 Optional Antenna - Penta-Band, Magnetic Mount SMA

